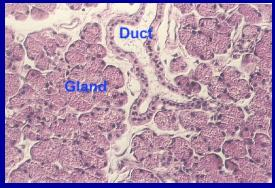
Macro-to-Micro Modeling and Dosimetry for the Salivary Gland: Application to ¹³¹I and ²²⁵Ac-

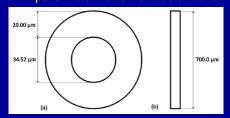
PSMA Therapy

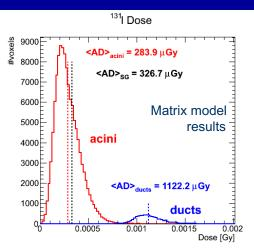
Macro-2-micro
methodology associates
measured whole organ
activity (TIA) to small
scale dose using
anatomical modeling,
MC, small scale
histology and imaging

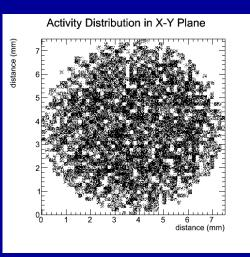
Dose to ductal cells
greater than average
dose to SG (conversion
factor size and isotope
dependent)



Salivary gland anatomy parameterization of ductal cells







Matrix model simulation

Matrix model results

